NC-SARA



Welcome to the NC-SARA Webinar: 2020 Data Reporting: Enrollment & Out-of-State Learning Placements

April 2, 2020

The webinar will begin shortly. There is no audio being broadcast at this time.

An archive of this webinar will be available on the NC-SARA website next week.

Welcome

- Please use the Q&A icon for questions.
- The PowerPoint and any other resources will be available next week.
- The Webinar will be recorded and available on the NC-SARA Website.

04/02/20

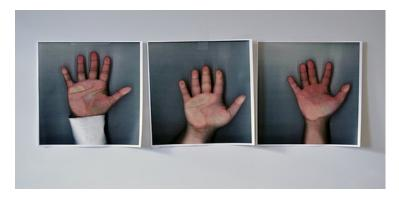








How to Ask Questions



- If you have a question during the presentation, please click on Q&A and type your question in the Q&A box.
- We will monitor the Question and Answer box throughout the presentation.
- We will have time for Q&A.

Presenters

Lori Williams, Ph.D.

President & Chief Executive Officer NC-SARA

Marianne Boeke, Ph.D.

Director, Policy Research & State Support NC-SARA

Terri Taylor Straut, MBA

CEO & Solution Architect

Ascension Consulting Group

04/02/20









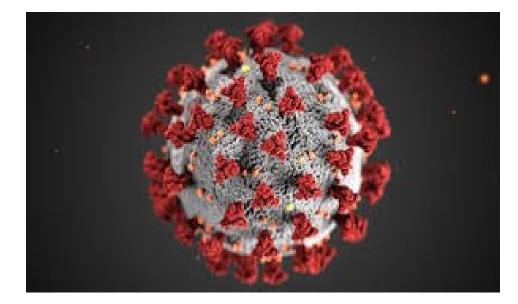


Agenda

- Welcome, NC-SARA Update & Reporting Resources.
- 2019 Data Overview.
- What's Notable for 2020 Reporting.
- Enrollment Reporting.
 - Questions on Enrollment Reporting.
- OOSLP Reporting.
 - Questions on Enrollment Reporting.
- Wrap Up & Discussion.



NC-SARA Update On COVID-19





Data Reporting Resources

2020 Data Reporting Resources.

- <u>https://nc-sara.org/data</u>
- 2020 Data Reporting Handbook.
 - <u>https://nc-sara.org/sites/default/files/files/2020-03/2020_DataReportingHandbook_FINAL.pdf</u>
- 2020 Sample Placement Reporting Matrix.
 - Download csv file from 2020 Data Resources page
- 2020 Data Sharing Agreement.
 - <u>https://nc-sara.org/sites/default/files/files/2020-02/NC-SARA Spring 2020 DSA FINAL.pdf</u>

SARA Overview Institutions Reporting

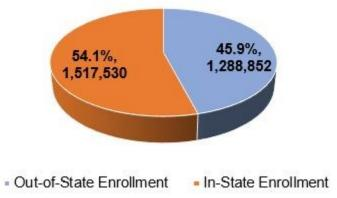


Year	Number of Institutions Operating Under SARA	Number of Institutions Reporting to NC-SARA	Response Rate
2016	867	846	97.6%
2017	1,494	1,477	98.9%
2018	1,804	1,791	99.3%
2019	1,969	1,960	99.5%





2019 Total Reported Enrollmen

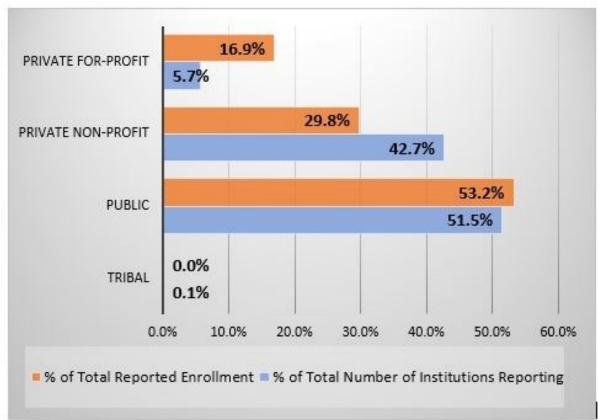


	54.1%,
	1,517,530
1,225,002	45.9%, 1,288,852
2018	2019

Total Enrollment with In-State = 2,806,382

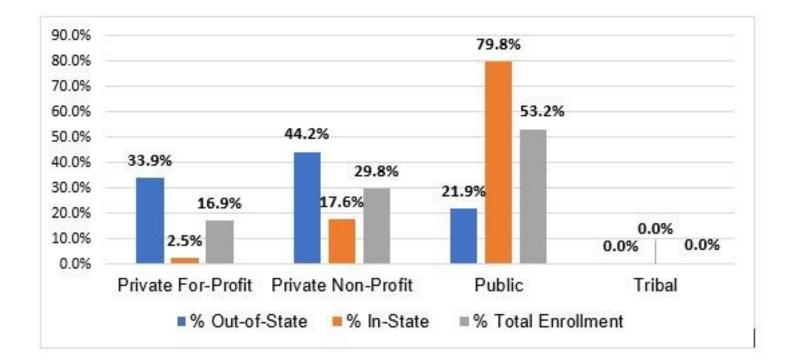
2019 Reporting Institutions & Total Enrollment by Sector

(with in-state enrollment)



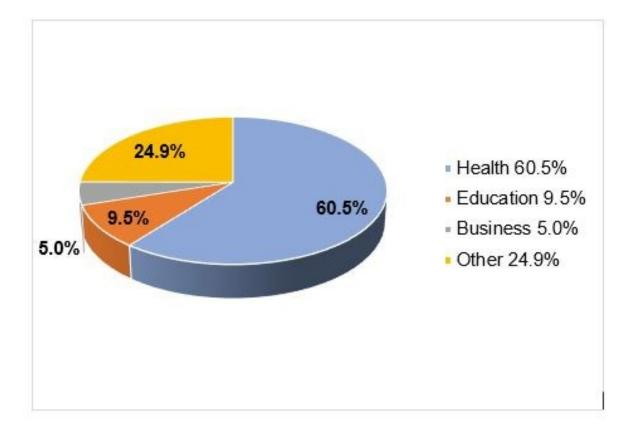


Reported Enrollment by Sector





2019 Out-of-State Learning Placements Reported



Total Reported OOSLP = 239,955



What's Notable?

- Be sure to complete both online surveys—**two tabs**, one for Enrollment and one for OOSLP.
- Report Out-of-State Learning Placements (OOSLP)—
 for on-campus and online students.
- OOSLP Criteria refined for clarity.
- Use Comments Fields to Report Anomalies and/or Concerns.
- Reporting Window: May 15 -June 15, 2020.



Two Online Survey Tabs

Enrollments	Out-of-State Learning Placements (OOSLP)		
Reporting Period 0	•	NEBHE NC-	
		WICHE	

NC-SARA 2019-2020 Annual Enrollment Reporting





Three general points of guidance:

- 1. Report enrollments as you do to IPEDS including associated definitions, etc.;
- Enlist the help of the person who does your institution's reporting to IPEDS (because they are intimately familiar with the world according to IPEDS'); and
- 3. If in doubt, use your best professional judgment, exercised within the spirit and intent of SARA.



- Determine **Who** will coordinate reporting internally.
 - All active SARA contacts will receive an e-mail notice and confirmations as reporting is submitted
 - ✓One Link with 2 Tabs--Enrollment & OOSLP online reporting forms



SARA State & Territories



SARA States Total Enrollments - 0

Alabama (AL)	Alaska (AK)	Arkansas (AR)
Arizona (AZ)	Colorado (CO)	Connecticut (CT)
District of Columbia (DC)	Delaware (DE)	Florida (FL)
Georgia (GA)	Hawaii (HI)	Iowa (IA)
Idaho (ID)	Illinois (IL)	Indiana (IN)
Kansas (KS)	Kentucky (KY)	Louisiana (LA)




NON-SARA States and Territories

American Samoa (AS)	California (CA)	Guam (GU)
Marshall Islands (MH)	Federated States of Micronesia (FM)	Northern Mariana Islands (CNMI)
Palau (PW)		



Comments Field



Note: Please do not use this field to ask questions or update your institution's contact information.



Confirmation and Authorization

OPEID		00135000	
*Name			
Title			
* Email			
IPEDS Institutio	on Number (Unit ID)		
Sector		Public	Ŧ
[*] If this report in	ncluded branch campu	s activity select Yes below	
Not applicat	ole, we have no branc	h campuses	
* I Agree	Data Sharing Ag	s box, your institution agrees to 1) the terms noted in the publish greement, found here and 2) I understand that by leaving a field I hat the value will be read as zero.	

Note: If you need to make a change once you've submitted data, email data@NC-SARA.org

Questions About Enrollment







Learning Placements Examples:

- Clinical Rotations
- Student Teaching
- Internships
- Report on-ground and online student OOSLP. All activity across state lines.
- OOSLP Does NOT include In-State.
- Most often in health-related disciplines and Education, they are often a required part of obtaining a degree and/or license to practice a profession.

OOSLP Reporting CIP Codes



- Classification of Instructional Programs (CIP) is to provide a taxonomic scheme that supports the accurate tracking, assessment, and reporting of fields of study and program completion activity.
- Use the new 2020 CIP Codes for reporting. <u>https://nces.ed.gov/ipeds/cipcode/Default.aspx?y=56</u>
- NC-SARA uses the 47 two-digit CIP codes that represent program areas.

OOSLP Reporting CIP Code Example

	Search G
13) EDUCATION.	
🚍 13.01) Education, General.	
13.0101) Education, General.	
and Multilingual, and Multicultural Education.	
13.0201) Bilingual and Multilingual Education. 13.0202) Multicultural Education. 13.0203) Indian/Native American Education. 13.0299) Bilingual, Multilingual, and Multicultural Education, Other.	
13.03) Curriculum and Instruction.	
13.0301) Curriculum and Instruction.	
a 13.04) Educational Administration and Supervision.	
13.0401) Educational Leadership and Administration, General. 13.0402) Administration of Special Education. 13.0403) Adult and Continuing Education Administration. 13.0404) Educational, Instructional, and Curriculum Supervision. 13.0406) Higher Education/Higher Education Administration. 13.0407) Community College Administration. 13.0408) Elementary and Middle School Administration/Principalship. 13.0409) Secondary School Administration/Principalship. 13.0410) Urban Education and Leadership. 13.0411) Superintendency and Educational System Administration.	
13.0412) International School Administration/Leadership. 13.0413) Education Entrepreneurship.	
13.0414) Early Childhood Program Administration.	

NEBHE

NC-SARA

WICHE

MHEC

SREB



Where are these numbers kept on campus?

- In the academic departments that have learning placements.
- Start with Institutional Research.
- Document your approach to ensure consistency each year.

Criteria for Inclusion in OOSLP Reporting



- 1. The placement started between January 1, 2019, and December 31, 2019;
- 2. The placement is outside the "home state" of the SARA institution;
- 3. The placement involves the physical presence of the student at the out-ofstate location(s);
- 4. One or more of the following is true:
 - a) The placement is an activity required for degree completion;
 - b) The placement is an activity required for professional licensure;
 - c) The placement is offered for credit;
 - d) The placement is offered for a fee.

Placements that meet the above criteria should be reported as follows:

- Report unduplicated headcounts:
 - Disaggregate by two-digit CIP code;
 - \circ Disaggregate by the state in which the placement was made.

OOSLP Reporting Example 1:



Three University of Texas at El Paso (UTEP) nursing students each do a single clinical rotation at each of two hospitals in Las Cruces, New Mexico, and one rotation at a hospital in Phoenix, Arizona.

UTEP would report **three** placements in New Mexico and **three** placements in Arizona, all under CIP code 51, Health Professions and Related Programs.

OOSLP Reporting Example 2:



A student at University of Colorado at Denver (UCD) participated in an OOSLP in spring 2019 under CIP code 13 in Arkansas; this same student then participated in another OOSLP in fall 2019 under CIP code 46 in Washington.

UCD would report **two** placements, one in each state. If both learning placements were in the same state, both placements would be reported, one under each CIP Code.

A Note on Reporting Liberal Arts:

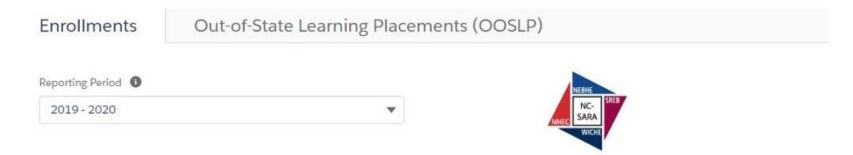


Unless your institution has a different schema, all majors related to Liberal Arts should be reported as Liberal Arts and Sciences, General Studies and Humanities (24).

If your institution does report Liberal Arts courses using a different method, use it and document your process for consistency in reporting from year to year.



Online Survey Tab



NC-SARA 2019-2020 Annual Enrollment Reporting





Initial Reporting Screen

Enrollments	Out-of-State Learning Placements (OOS	LP)			
Reporting Period 0		NEBHE			
2019 - 2020	•				
	NC-SARA 2019-2020 Annual C	ut-of-State Learning Pla	cement (OOSLP) Re	eporting	
Previous					Next
	This institut	ion has zero out-of-state placemen	nts to report		
	This institut	ion has zero out-of-state placeme	nts to report		
	CIP Type	ion has zero out-of-state placemen State/District/Territory		Remove	
				Remove ×	
	СІР Туре	State/District/Territory			
	CIP Type Select CIP Type	State/District/Territory	OOSLP Count		
	CIP Type Select CIP Type	State/District/Territory Select State	OOSLP Count		




Data Entry Screen with Data

СІР Туре	State/District/Territory	OOSLP Count	Remove	
01) Agriculture, Agriculture Operation 💌	AK - Alaska 💌	10	×	
03) Natural Resources and Conservati 💌	CO - Colorado 💌	12	×	
Total OOSLP	Enrollments 22			

Note: If there are no OOSLP to report, use the check box at the top of the form.



Comments Field



Note: Please do not use this field to ask questions or update your institution's contact information.



Confirmation and Authorization

OPEID	00135000
*Name	
Title	
* Email	
IPEDS Institution Nun	ver (Unit ID)
Sector	Public
If this report included	branch campus activity select Yes below
Not applicable, we	ave no branch campuses
	checking this box, your institution agrees to 1) the terms noted in the published NC-SARA ata Sharing Agreement, found here and 2) I understand that by leaving a field blank I knowledge that the value will be read as zero.

Note: If you need to make a change once you've submitted data, email data@NC-SARA.org



Frequently Asked Questions

- What if my institution doesn't report to IPEDS?
 - Report as if you do.
- How do we report Military Students?
 - Report *where* they are taking the course.
- Do ED delays or changes affect NC-SARA annual data collection?
 - No.
- What definition of "distance education" should we use?
 - Use IPEDS definitions.



Questions About OOSLP





Wrap Up & Discussion

Coming Soon:

- May 5-6, 2020 NC-SARA Board Meeting
- May 14, 2020 NC-SARA Webinar:
 - Federal Regulation & SARA: What you need to know!
- May 28, 2020 NC-SARA Webinar:
 - Board Meeting Summary



Contact Information

Marianne Boeke

mboeke@nc-sara.org 303-242-5037

Nick Ortiz nortiz@nc-sara.org 303-242-5036



Terri Taylor Straut

Terri@AscensionConsultingGroup.com 720-252-9946

NC-SARA Website: www.nc-sara.org